Anti-aging secret story

Biodegradable micro needles purely made of hyaluronic acid





Beaucros

Beaucros, innovative beauty device, is safe, painless, fast and highly effective to use anytime, anyplace.

Beaucros Patch S 3.1, Anti-Aging Secret Story, helps for reducing by using one time in every 3 nights.

Beaucros Patch § 3.1 maximize the skin regeneration effects by delivering active ingredients, Hyaluronic Acid and EGF, deep into the skin efficiently and recovers skin vitality by stimulating the skin inside.

Beaucros Patch S 3.1, one patch has anti-aging active ingredient same as one bottle of other cosmetic, shows a dramatic improvement in skin.



Classification of micro needles











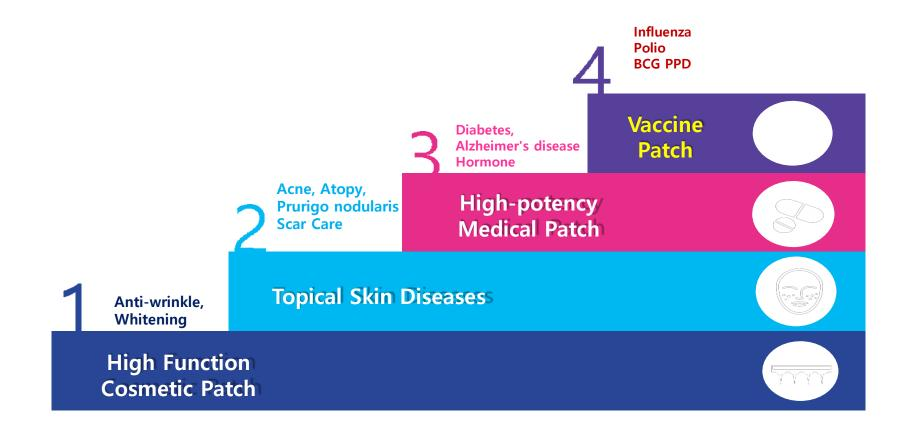


Beaucros

Hollow



Applications of Micro needle patches





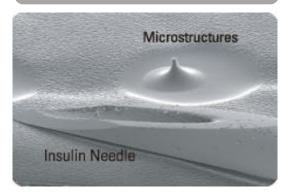
Beaucros: Advantage of Microstructure






Why Use the Microstructure Patch?

Painless



Microstructures patch is only 1/4 the size of a human hair, patients will barely even notice it passing through their skin

Highly Effective



The microstructures penetrate through the dead skin to deliver H.A and E.G.F deep into the skin.

One patch has anti-aging active ingredient almost same as one bottle of other cosmetic, it shows a dramatic improvement in skin

Safety



The patch, on her hand achieved a perfect safety score in 10 categories redness, keratin, rash, itching, heat, hot flashes, and pain etc..

(Test agency Ellead Co., Ltd, 8-week study of 23 patients)



How to Use the 'Patch S3.1'





• After washing your face before bedtime, tear open the pouch with dry hands and then remove the patches from the transparent container.

② Carefully remove the white protective films. Do not touch the delicate microstructures.



3 Position the patch over the area you wish to treat, and apply firmly.



4 Vertically push the center of the patch with your fingers several times.



Anti-Aging Secret Story

3 Remove the patches in the morning.

Important Reminders

- Wait-until all lotions and toners are fully absorbed before applying an Smart Filler patch.
- When you apply a patch, do not rub it from side-to-side
- push it down vertically.
- Attach the patches before going to sleep for maximum effect.
- Once applied, do not remove and reattach the patch. Leave the patch undisturbed until treatment has finished.
- The residue left on the skin after removing the patch is hyaluronic acid. Gently clean it off or wash it with water.
- Do not attach the patches to the face when you have make-up on, as it can cause skin complications.

Ex-vivo mini pig skin permeability test

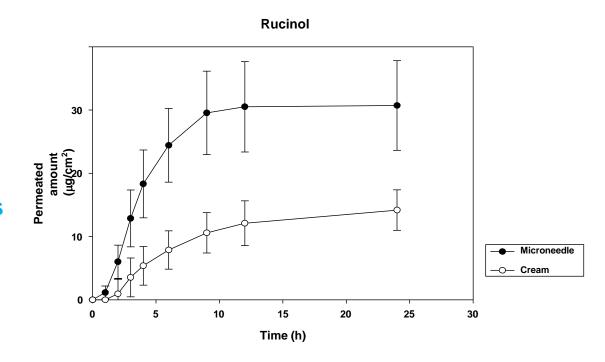
Rucinol Cream VS. Rucinol Microneedle Path

•Rucinol contents: 73.08±13.21 µg

Test method: Diffusion Cell Test

Results

Rucinol cream- 35% for 24 hrs Microneedle-75% for 9 hrs



Microneedle is more increased 8.7 times Skin permeability in Steady state



In-vitro Artificial skin permeability test

Protocol No: RapCS 2016-01

- Loaded ingredient: Ascorbic acid 2 glucoside, 75.135 µg/cm²
 - ✓ Control group: Needleless patch formulation
 - ✓ Experiment group: Micro-needle patch formulation
- Test system: Diffusion cell

Results

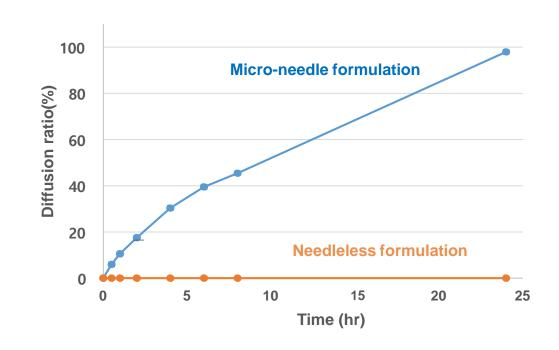
[AA2G skin transfer ratio]

Control group: No transfer

Experiment group:

transferred 45% / 8hrs


98% / 24hrs



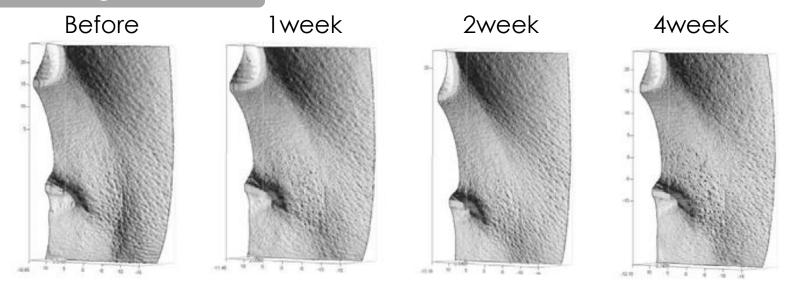


The Efficacy of the 'Beaucros'

Patient: K*M (45age Female)

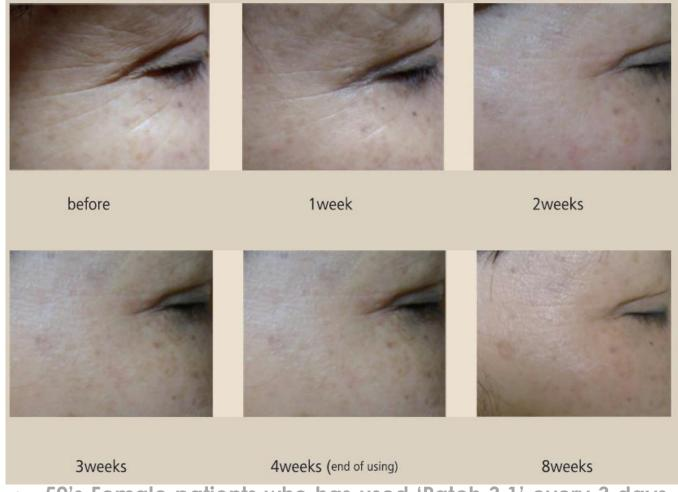


Patient: P*E (47age Female)





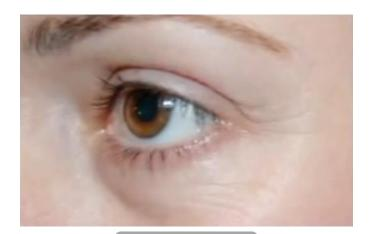
The Efficacy of the 'Beaucros'



 50's Female patients who has used 'Patch 3.1' every 3 days for 4 weeks.



The Efficacy of the 'Beaucros'



Before



After



Before



After



Beaucros: Patch Line Up



S 3.1 Eye Line



S 3.1 Smile line





PTN Healthcare GmbH

Am Kronberger Hang 2, D-65824 Schwalbach Tel. +49 6196 95342 11 Fax. +49 6196 95342 69 Emal. ptnhealthcare@ptn-healthcare.de